ا**لبنك التجاري للخدمات المالية (ذ.م.م.)** ص.ب ٢٣٢٣، الدوحة، قطر هاتف: ٩٧٢٢ ع٩٧٤ + فاكس : ٩٧٧٨ ع٩٤٤ ع٩٧٨+



July 27, 2022

GLOBAL MARKETS

Indices	Closing_	Cha	nge	Perforn	nance
indices	Level	Value	(%)	MTD (%)	YTD (%)
Global					
S&P 500	3,921.1	(45.8)	(1.2)	2.5	(17.7)
Dow Jones Ind. Average	31,761.5	(228.5)	(0.7)	2.1	(12.6)
Nasdaq 100	12,086.9	(241.5)	(2.0)	4.3	(25.9)
FTSE 100	7,306.3	(0.0)	0.0	1.9	(1.1)
DAX 30	13,096.9	(113.4)	(0.9)	2.2	(17.6)
CAC 40	6,211.5	(26.1)	(0.4)	4.7	(13.2)
BIST 100	2,537.1	(11.4)	(0.4)	3.8	36.6
Nikkei	27,631.9	(67.4)	(0.8)	0.8	(9.2)
Hang Seng	20,905.9	342.9	1.7	(4.4)	(10.6)
Shanghai Composite	3,277.4	27.2	0.8	(3.3)	(10.0)
BSE Sensex	55,268.5	(497.7)	(0.9)	4.5	(5.1)
GCC					
QE Index	12,882.0	82.4	0.6	5.7	10.8
Saudi Arabia (TASI)	11,964.2	90.0	0.8	3.8	6.0
UAE (ADX)	9,550.1	(39.1)	(0.4)	2.2	12.5
UAE (DFM)	3,247.3	11.4	0.4	1.4	1.6
Kuwait (KSE)	7,721.9	22.0	0.3	4.2	9.6
Oman (MSM)	4,419.3	120.4	2.8	7.2	7.0
Bahrain (BAX)	1,896.7	7.7	0.4	3.1	5.5
MSCI GCC	777.6	3.2	0.4	3.8	5.1
Dow Jones Islamic	4,996.1	(3.1)	(0.1)	3.1	(22.6)
Commodity					
Brent (USD/bbl)	104.4	(0.8)	(0.7)	(9.1)	34.2
WTI (USD/bbl)	95.0	(1.7)	(1.8)	(10.2)	26.3
Natural Gas (USD/mmBTU)	9.0	0.3	3.0	65.8	141.1
Gold Spot (USD/t oz.)	1,717.7	(1.3)	(0.1)	(4.8)	(6.0)
Copper (USD/lb)	3.4	0.0	0.9	(8.9)	(24.1)
Source: Refinitiv Eikon					

QATAR MARKET OVERVIEW

Q								
GCC Fundamentals	P/E (x)	P/B (x)	Dividend Yield (%)	Value Traded (USD mn)				
Qatar All Share	15.2	1.5	3.5	123.3				
DSM 20	15.4	1.6	3.5	113.4				
Saudi Arabia (TASI)	19.2	2.7	2.9	1,349.3				
UAE (ADX)	20.6	2.6	2.0	359.4				
UAE (DFM)	0.0	1.0	3.3	37.1				
Kuwait (KSE)	12.8	1.7	2.7	263.1				
Oman (MSM)	11.7	0.8	4.9	14.3				
Bahrain (BAX)	7.1	1.0	0.0	1.3				

Source: Refinitiv Eikon							
Qatar Trading Activity	Qatar Trading Activity Close 1D C		nange Performance			Vol.	P/E
	Price	Value	(%)	YTD (%)	YoY (%)	('000)	TTM
Top Gainers							
QATAR NAVIGATI	10.5	0.5	5.0	37.5	40.3	2,249.2	15.2
MASRAF AL RAYA	4.2	0.2	4.7	(9.5)	(4.8)	23,159.9	21.0
MESAIEED PETRO	2.7	0.1	2.8	29.9	44.3	6,355.0	17.7
DOHA INS CO	2.2	0.0	2.4	12.0	12.5	431.1	13.0
INDUSTRIES QAT	16.1	0.3	2.0	3.8	22.9	1,124.1	10.4
Top Losers							
MANNAI CORP	8.9	(0.3)	(2.8)	87.5	144.7	420.5	15.8
OOREDOO QSC	8.8	(0.2)	(2.3)	25.2	23.0	631.2	54.9
QNB	20.2	(0.4)	(1.7)	(0.2)	11.6	2,308.9	14.9
QATAR OMAN INV	0.7	(0.0)	(1.6)	(10.7)	(20.3)	353.0	NA
QA COMM BK	7.1	(0.1)	(1.1)	5.2	34.7	1,718.8	13.4

Source: Refinitiv Eikon; Note: Prices are in local currency.

MARKET COMMENTARY

Global

US stock markets were trading higher during Tuesday's evening deals, following a negative close for major benchmark averages as market participants monitor earnings from mega-cap technology companies as well as the Federal Reserve's latest interest rate decision due later in the session. The DJIA fell 0.7%, the S&P 500 loss 1.2% and the Nasdaq 100 dropped 2%.

European stocks fell on Tuesday as a slide in retailers and Swiss bank UBS offset a rally in oil stocks and Unilever, which rose after an upbeat sales forecast. The pan-European STOXX 600 index closed down 0.03%

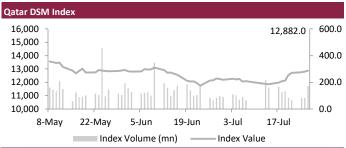
In Asia, Japan's Nikkei index fell slightly 0.8% on Tuesday, while the broader Topix remained flat, as investors remained cautious ahead of Wednesday's Federal Reserve meeting in the US. Shanghai stocks rose on Tuesday after a three-session slide, as real estate developers rallied further on news that Beijing was planning to set up a fund to aid the troubled industry.

GCC

Most stock markets in the Gulf rebounded on Tuesday with Saudi Arabia's benchmark index gained 0.8%, with Banque Saudi Fransi advancing 2% and Arab National Bank putting on 1.7%. The NEOM business zone, which is expected to go public in 2024, will add a trillion SAR (USD 266bn) to the Saudi stock market's value. Dubai's main share index finished 0.4% higher, led by a 1.1% rise in Emaar Properties. In Abu Dhabi, the index dropped 0.4%, hit by a 1.7% fall in telecoms firm e&, formerly called Etisalat.

Oatar

The Qatari benchmark gained 0.6% boosted by the rise in natural gas prices. Qatar Navigation (5%) and Masraf Al Rayan (4.7%) were the top gainers of the day. Out of the 44 traded stocks, 23 advanced, 18 declined and 3 remains unchanged. Total traded volume in the market was lower than the previous trading session. The Transportation index advanced 2.1% and the Industrials index increased 1.5%, while the Telecoms index lower by 1.7%.



Source: Refinitiv Eikon **QE Sector Indices Closing Level** 1D Change (%) **Banks & Financial Services** 5,437.3 (0.2)Consumer Goods & Services 8,531.3 0.1 Industrials 4,526.3 1.5 Insurance 2,582.3 (0.2)Real Estate 1,830.7 (0.3)Telecoms 1,288.4 (1.7)Transportation 4,701.8 2.1 Source: Refinitiv Eikon

Qatar Trading Summary	Buy (%)	Sell (%)
Qatari Individuals	41.5	45.2
Qatari Institutions	21.3	14.0
Qatari – Total	62.8	59.2
Foreign Individuals	14.1	14.7
Foreign Institutions	23.1	26.1
Foreign – Total	37.2	40.8

Source: Qatar Exchange

Tel: +974 4449 5522 Fax: +974 444 19578 **البنك التجاري للخدمات المالية (ذ.م.م.)** ص.ب ٢٣٢٣، الدوحة، قطر هاتف: ٩٧٢٢ ع٩٧٤ + فاكس: ٩٧٧٨ ع٩٧٤ +



July 27, 2022

GLOBAL NEWS

- The US auto safety agency said, it was opening five investigations into more than 1.8mn Stellantis, Ford Motor and General Motors vehicles over stalling and other issues. (Source: Reuters)
- The US Navy envisions a future fleet of more than 350 manned ships and approximately 150 unmanned ships, hoping that technology will result in lower operating costs as it prepares to counter a growing Chinese fleet. (Source: Reuters)
- ▶ EU countries bracing for further Russian gas supply cuts approved a weakened emergency plan to curb demand after striking compromise deals to limit the reductions for some countries. (Source: Reuters)
- Britain's De La Rue announced that it has terminated its supply agreement with paper-making firm Portals Paper Ltd, as the banknote printer cuts costs during a global transition to polymer banknotes. (Source: Reuters)
- Board members of the BoJ emphasized the importance of maintaining monetary easing to support an economy hampered by rising commodity prices while encouraging more robust wage growth in pursuit of the BoJ inflation target. (Source: Mainichi)
- The Japanese government raised its key economic assessment for the first time in 3 months, reflecting a recovery in personal consumption as economic activities resumed normalcy following coronavirus restrictions. (Source: Mainichi)
- Consumption improvements are critical to China's economic recovery this year and the country's long-term high-quality development, providing golden business opportunities for global companies to thrive in its market. (Source: China Daily)
- China Energy Investment will ensure adequate and stable power supply. While increasing domestic coal production, China Energy will help make sure clean and efficient coal utilization as the country accelerates its green energy transition with the goal of peaking carbon emissions by 2030. (Source: China Daily)

GCC NEWS

- Total invested assets in the UAE's insurance sector increased by 5.4% in the Q1-22 to AED 77.80bn (61.1% of total assets), up from AED 73.80bn (59.4% of total assets) in Q1-21. During the January-March 2022 period, the Insurance sector expanded due to an increase in the number of insurance policies, licensed insurance-related entities, and GWP. (Source: Zawya)
- Nasma Luxury Stays, a division of Al Tamimi Investments, has seen a significant increase in interest in Dubai short-term and vacation rentals, particularly during the FIFA World Cup Qatar 2022. Several ongoing trends influencing the UAE's short-term rental and hospitality markets have contributed to this. (Source: Zawya)
- The Gemological Institute of America plans to open a new laboratory in Dubai, which will employ approximately 500 skilled professionals. The new GIA facility, which is set to open in mid-2023, will occupy more than 41,000 sq ft across two floors of Uptown Tower, a 340meter-tall property in DMCC. (Source: Zawya)
- DEWA provides electricity and water services to 3.514mn Dubai residents, a figure that is expected to rise to 5.8mn by 2040. The capacity of DEWA has increased to 14,117mw of electricity and 490 MIGD of desalinated water. (Source: Zawya)
- Union Coop signs an agreement with Ferjan Dubai to support its community initiative. It provides financial support for its community initiatives to reach members of the community via Ferjan Dubai accounts. (Source: Zawya)

- ADNOC Logistics & Services has announced the acquisition of Zakher Marine International, an Abu Dhabi-based owner and operator of offshore support vessels with the world's largest fleet of self-propelled jack-up barges. (Source: Gulf Business)
- Daman signs a MoU with Ewaa, an affiliate of Abu Dhabi's Department of Community Development, to strengthen cooperation in the protection of human rights and to provide healthcare to beneficiaries staying at Ewaa's shelters. (Source: Zawya)
- Energia, a Saudi Arabia-based temporary power solutions provider, has received SAR 75mn (USD 20mn) in funding from Abu Dhabi-based private credit firm Ruya Partners to acquire new assets and refinance its near-term maturities. (Source: Arab News)
- MENA Project Tracker, JCDC and Cruise Saudi sign MoU; bids on USD 400mn plan, the agreement calls for both companies to collaborate on the design of a cruise terminal and a marina. (Source: Arab News)
- Saudi Arabia will establish the Neom Investment Fund for SAR 300bn (USD 80bn). The fund will invest in companies that agree to participate in NEOM, the kingdom's most costly and ambitious project aimed at diversifying the kingdom's economy away from the oil economy. (Source: Zawya)
- BinDawood Holding, a Saudi Arabian retailer, has purchased 62% of the stock in IATC, an e-commerce app manager and developer. The acquisition for Information Technology Company was first announced months ago through the grocery chain operators wholly owned subsidiary Future Retail. (Source: Zawya)
- According to an official at Oman's Ministry of Commerce, Industry, and Investment Promotion, there is a national plan in place to regulate ecommerce and implement a monitoring mechanism for online accounts that engage in such activities. (Source: Oman Observer)
- ReNew Power, an Indian renewables company, is looking into green hydrogen projects in Egypt and Oman. The initiatives are part of the company's plans to diversify its renewable energy business by investing in green hydrogen and energy storage. (Source: Zawya)
- Bahrain has joined Egypt, Jordan, and the UAE in a regional bloc with the world's largest combined raw aluminum exporter value of USD 6.76bn. The Industrial Partnership for Sustainable Economic Development, which was established in Q2-22, aims to establish large joint industrial projects, and create job opportunities in the partner countries. (Source: Zawya)
- ▶ The Kuwait housing real-estate market saw a 50% drop in transactions in H1-22 compared to the H1-21. Some attribute this decline to real estate price inflation and stagnant purchasing power on the part of Kuwaiti clients, resulting in a large margin between supply and demand. (Source: Zawya)

QATAR NEWS

- According to PwC Middle East report, developing local and international talent pools will be critical to the growth of Qatar's manufacturing sector, which plays a critical role in the country's push to diversify its economy. (Source: The Peninsula)
- Ahli Bank reported a net profit of QAR 330.7mn for the H1-22, a 7.2% increase over the H1-21. In line with Qatar's National Vision 2030, Ahli bank will continue to prioritise attracting talented nationals and Qatarization. (Source: The Peninsula)
- ▶ QIIB's Chairman announced the bank's results for the H1-22, which confirmed that the bank is strengthening its financial position in terms of various indicators. Bank's total assets stood at QAR 63.2bn, while total deposits reached QAR 39.3bn. Total income grew to QAR 1.22bn while EPS stood at QAR 0.38. (Source: The Peninsula)

Commercial Bank Financial Services (L.L.C.)
PO Box 3232, Doha, State of Qatar
Tel: +974 4449 5522
Fax: +974 444 19578

البنك التجاري للخدمات المالية (ذ.م.م.) ص.ب ٢٣٧٣، الدوحة، قطر هاتف: ٩٥٥٢ ع٩٧٤+ فاكس: ٩٧٧٨ ع٩٧٤ ع٩٧٨+



July 27, 2022

FX RATES

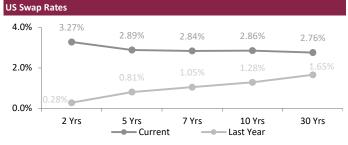
Currencies	Value	Currencies	Value
Currencies	value	Currencies	value
EUR/USD	1.0144	USD/QAR	3.6688
USD/JPY	136.9100	EUR/QAR	3.7216
GBP/USD	1.2055	JPY/QAR	0.0268
USD/CHF	0.9626	GBP/QAR	4.4227
USD/CAD	1.2884	CHF/QAR	3.8113
AUD/USD	0.6938	CAD/QAR	2.8476
NZD/USD	0.6233	AUD/QAR	2.5454
USD/INR	79.3430	INR/QAR	0.0462
USD/TRY	17.8592	TRY/QAR	0.2054
USD/ZAR	16.9354	ZAR/QAR	0.2166
USD/BRL	5.3511	BRL/QAR	0.6856

Source: Refinitiv Eikon

INTERBANK OFFERING & US SWAP RATES

Duration	Overnight	1 Week	1 Month	3 Month	1 Year
LIBOR	1.57	0.08	2.30	2.77	3.78
EURIBOR	(0.65)	(0.28)	(0.13)	0.23	1.04
QAIBOR	2.25	2.25	2.35	2.45	2.75
SAIBOR	1.87	1.89	1.96	2.94	3.71
EIBOR	1.62	1.79	2.31	2.67	3.32
BMIBOR	2.33	2.58	3.35	4.01	5.07
KIBOR	1.06	1.56	1.81	2.13	2.69

Source: Refinitiv Eikon



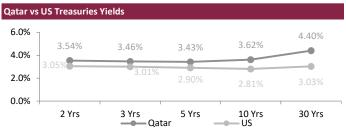
Source: Refinitiv Eikon

FX Commentary

The USD rose on Tuesday, reversing course after three straight sessions of declines as recession fears grew and investors awaited a Federal Reserve policy statement. The USD index rose 0.7% at 107.44

The EUR/USD slipped 1.04% at 1.0114. EU countries approved a weakened emergency plan to lessen gas demand on Tuesday, after striking compromise deals to limit the cuts for some countries, as they gird for further Russian reductions in supply. The GBP/USD went down 0.14% at 1.2025. The USD/JPY went up 0.2% at 136.91. The USD/CNY traded up 0.2% at 6.7816. The USD/CAD traded 0.28% higher at 1.2884. The AUD/USD went down 0.2% at 0.6938. The NZD/USD traded down 0.5% at 0.6233, both was edged marginally higher in early trade, but were kept below Tuesday highs due to inflation.

SOVEREIGN YIELD CURVES & CDS SPREAD



Source: Refinitiv Eikon, Investing.com

5 Years CDS	Spread	6M Change
US	20.5	8.8
UK	17.1	6.5
Germany	17.0	7.9
France	27.5	8.5
Italy	164.2	73.5
Greece	169.0	53.6
Russia	12,840.2	12,629.9
Japan	28.2	10.7

5 Years CDS	Spread 6N	1 Change
Turkey	857.3	339.3
Brazil	287.5	62.8
Egypt	1,355.5	768.0
Abu Dhabi	69.1	21.6
Bahrain	337.4	41.4
Dubai	139.7	47.6
Qatar	70.1	21.6
Saudi Arabia	71.1	18.6

Source: Refinitiv Eikon, worldgovernmentbonds.com

ECONOMIC CALENDAR

Time	Country	Event	Period	Survey	Prior
18:00	US	Durable Goods	Jun	-0.3%	0.8%
21:30	Russia	Industrial Output	Jun	-5.3%	-1.7%

Source: Refinitiv Eikon

GCC COMPANY RESULTS

dec comi Ant resocio									
Company Name	Revenues (mn)	YoY (%)	QoQ (%)	Net Profit (mn)	YoY (%)	QoQ (%)			
Dalqan Real Estate Company	0.1	10.1	-12.4	0.0	1.9	-21.7			
Yamama Cement Company	209.3	3.3	-5.5	NA	NA	NA			
Yanbu Cement Company	238.2	-1.9	-1.4	NA	NA	NA			
Qatar Fuel Company	7870.5	74.2	34.2	238.5	14.7	-9.2			
Sahara International Petrochem	3193.0	35.1	32.5	1263.1	52.2	17.1			
National Marine Dredging Co	1994.0	-5.1	28.5	337.7	65.1	416.5			
Eshraq Investments	9.3	89.9	-19.4	-7.1	NA	NA			
Kuwait Telecommunications Co	76.9	10.6	0.1	7.4	-13.2	-4.3			
Development Works Food Co	33.8	37.4	67.2	NA	NA	NA			

Source: Refinitiv Eikon; Note: All figures are in local currency

البنك التجاري للخدمات المالية (ذ.م.م.) ص.ب ۱۳۲۳، الدوحة، قطر هاتف: ۹۷۲۲ ۹۷۲ ۹۷۲+ فاکس: ۹۷۲۲ ۱۹۵۲ ۹۷۲+



July 27, 2022

QSE MAIN FINANCIAL INDICATORS (as on 26th July 2022)

Company		Dividend Yield	P/B Ratio	P/E Ratio	EPS	BV/Share	Stock Price	
ONB	Company	(%)	(x)	(x)	(QR)	(QR)	(QR)	Company
Comm. Sank of Qatar 2.25 1.18 13.39 0.50 5.95 7.10 1.24 1.24 1.25 1.18 13.39 0.50 5.95 7.10 1.24 1.24 1.25 1.2	QNB					• • •		QNB
Comm. Sank of Qatar 2.25 1.18 13.39 0.50 5.95 7.10 1.24 1.24 1.25 1.18 13.39 0.50 5.95 7.10 1.24 1.24 1.25 1.2	Qatar Islamic Bank	2.26	2.38	16.80	1.42	10.47	25.44	المصرف
Ahii Bank 3.57 1.35 1.439 0.27 2.89 4.00 العلي المدال Shank Bank 3.14 2.17 1.889 0.59 5.75 1.155 العلي المدال Shank Bank 3.14 2.17 1.889 0.59 5.75 1.155 العلي المدال Shank Bank (Shank	Comm. Bank of Qatar	2.25	1.18	13.39	0.50	5.95	7.10	
الدليا العلق العل	Doha Bank	3.01	0.55	10.65	0.23	4.60	2.49	بنك الدوحة
الدليا العلق العل	Ahli Bank	3.57	1.35	14.39	0.27	2.89	4.00	الاهلى
Rayan	Intl. Islamic Bank	3.14	2.17	19.89	0.59	5.75	11.95	
National Leasing 0.00 0.66 1087.50 -0.04 1.35 0.87 5.35	Rayan	4.05	1.64	21.01	0.22	3.20	4.20	الريان
العادة 0.00 1.70 11.42 0.07 1.74 1.51 1.54	Qatar First Bank (QFC)	0.00	1.36	6.17	0.20	0.72	1.15	الأول QFC
מושר של היא בייני של היא ביי	National Leasing	0.00	0.66	1087.50	-0.04	1.35	0.87	الاجارة
Imma	Dlala	0.00	1.20	11.42	0.07	1.74	1.51	دلالة
Banks Financial Services 2.76 1.70 15.80 0.72 4.93 1.90	Qatar Oman	1.38	0.83	138.21	0.02	0.93	0.73	قطروعمان
Zad Holding Company 3.54 2.97 25.17 0.69 5.56 1.75 1.9 الطالجال 1.9 الطالجال 1.9 الطالجال 1.9 الطالجال 1.9 الطالجال 1.9 الطالجال 1.9 1.89 2.98 0.28 3.66 0.85 .085 .085 .085 .085 .085 .085 .085 .081 .081 .081 .082 .082 3.66 6.77 .081 .081 .081 .082 .083 3.66 6.77 .081 .081 .081 .082 .099 17.97 .081 .081 .082 .099 17.97 .082 .099 17.97 .092 .092 .099 17.97 .092 .093	Inma	0.86	2.20	29.26	0.11	2.57	5.80	إنماء
العلي المعادلة و المعادلة الم	Banks & Financial Services	2.76	1.70	15.80	0.72	4.93		البنوك والخدمات المالية
Salam International 0.00 0.62 18.43 0.05 1.36 0.85 MLMA Medicare 3.69 1.89 22.98 0.28 3.66 6.77 1.41 1.61 1.62 8.65 0.03 2.24 3.65 1.61 1.61 0.98 9.09 17.97 1.61 1.61 1.61 0.98 9.09 17.97 1.61 1.61 1.61 0.98 9.09 17.97 1.61 1.61 1.61 0.98 9.09 17.97 1.61 1.61 1.61 0.00 0.07 1.54 2.81 0.01 1.61 1.81 0.00 1.75 1.73 3.61 1.61 1.61 1.61 1.61 1.81 1.80 0.00 1.61 1.81 8.90 1.01 1.02 1.03 1.03 1.03 1.03 1.03 1.03 1.03 1.03 1.03 1.03 1.03 1.03 1.03 1.03 1.03 1.03 1.03 1.03 1.03 <t< td=""><td>Zad Holding Company</td><td>3.54</td><td>2.97</td><td>25.17</td><td>0.69</td><td>5.56</td><td>17.50</td><td>زاد</td></t<>	Zad Holding Company	3.54	2.97	25.17	0.69	5.56	17.50	زاد
البلانا المراجعة ال	Qatar German Co. Med	0.00	5.17	139.18	0.01	0.28	1.49	الطبية
المعادل العالم	Salam International	0.00	0.62	18.43	0.05	1.36	0.85	السلام
السياء المهاب ا	Medicare	3.69	1.89	22.98	0.28	3.66	6.77	بلدنا
المرافق المحادد المحد	Cinema	1.64	1.62	86.55	0.03	2.24	3.65	الرعاية
Mannai Corp. 3.37 1.86 15.83 0.61 4.81 8.90 ودام All Meera 5.08 2.45 18.63 0.98 7.75 17.73 الحياة Baladna 3.02 1.45 28.86 0.07 1.19 1.76 الحياة India Marico 3.92 1.90 20.05 0.24 3.50 1.66 الحياة الحداث 1.08 1.08 0.20 3.57 3.46 \$4.88 1.08 1.03 1.03 1.60 8.35 1.60 8.35 1.60 8.35 1.60 8.35 1.52 1.78 0.34 4.67 4.88 1.05 1.03 1.03 1.03 1.03 1.03 1.01 1.08 1.03 1.03 1.03 1.01 1.04	Qatar Fuel	4.23	2.04	18.16	0.98	9.09	17.97	السينما
Mannai Corp. 3.37 1.86 15.83 0.61 4.81 8.90 ودام All Meera 5.08 2.45 18.63 0.98 7.75 17.73 الحياة Baladna 3.02 1.45 28.86 0.07 1.19 1.76 الحياة India Marico 3.92 1.90 20.05 0.24 3.50 1.66 الحياة الحداث 1.08 1.08 0.20 3.57 3.46 \$4.88 1.08 1.03 1.03 1.60 8.35 1.60 8.35 1.60 8.35 1.60 8.35 1.52 1.78 0.34 4.67 4.88 1.05 1.03 1.03 1.03 1.03 1.03 1.01 1.08 1.03 1.03 1.03 1.01 1.04	Widam	0.00	1.94	0.00	-0.37	1.54	2.81	قطر للوقود
Al Meera	Mannai Corp.	3.37	1.86	15.83	0.61	4.81	8.90	
العلماء 3.02 1.45 28.86 0.07 1.19 1.76 كالمربق 1.90 كالم	Al Meera	5.08	2.45	18.63	0.98	7.75	17.73	
Ind. Manf. Co. 3.47 0.95 10.90 0.29 3.57 3.46 3.50 10.40 3.50 3.47 3.47 3.50 3.47 3.48 3.50 3.47 3.48 3.50 3.47 3.48 3.50 3.47 3.48 3.50 3.47 3.48 3.50 3.47 3.48 3.50 3.48 3.50 3.48 3.50 3.48 3.50 3.57 3.46 3.50 3.48 3.50 3.57 3.46 3.50 3.57 3.46 3.50 3.57 3.46 3.50 3.57 3.46 3.50 3.57 3.46 3.50 3.57 3.46 3.50 3.57 3.46 3.50 3.57 3.46 3.50 3.57 3.46 3.50 3.57 3.46 3.50 3.57 3.46 3.50 3.57 3.46 3.50 3.57 3.46 3.50 3.57 3.46 3.50 3.57 3.46 3.50 3.57 3.46 3.50 3.57 3.46 3.50 3.57 3.46 3.50 3.57 3.46 3.57 3.46 3.50 3.57 3.46 3.57 3.57 3.46 3.57 3	Baladna	3.02	1.45	28.86	0.07	1.19	1.76	
National Cement Co. 6.15 1.08 13.78 0.34 4.67 4.88 1.05 1.06 1.07	Consumer Goods & Services	3.92	1.90	20.05	0.34	3.50		
Industries Qatar 6.22 2.69 10.43 1.34 6.53 16.08 16.0	Ind. Manf. Co.	3.47	0.95	10.90	0.29	3.57	3.46	قامكو
Industries Qatar 6.22 2.69 10.43 1.34 6.53 16.08 16.0	National Cement Co.	6.15	1.08	13.78	0.34	4.67	4.88	التحويلية
The Investors 0.00 1.83 59.11 0.03 1.03 1.91 صناعات قطل Electricity & Water 4.35 1.52 14.78 1.33 10.74 18.38 1.91 سلستغربات والمستغربات والمعالج وا						6.53	16.08	
Electricity & Water 4.35 1.52 14.78 1.33 10.74 18.38 الستثمرين Aamal 4.22 0.98 24.03 0.05 1.25 1.19 1.19 1.19 1.19 1.19 1.19 1.19 1.25 1.19 1.19 1.25 1.25 1.19 1.26 1.17 1.19 1.26 1.27 1.28 1.21 1.771 0.15 1.36 2.71 1.91 1.14 1.60 2.71 1.14 1.14 1.60 2.71 1.14 1.60 2.71 1.14 1.60 2.71 1.14 1.60 2.71 1.14 1.60 2.71 1.14 1.60 2.71 1.14 1.60 2.71 1.14 1.60 2.71 1.14 1.60 2.71 1.14 1.60 2.71 1.14 1.60 2.71 1.21 1.60 1.60 2.83 2.15 1.80 2.83 1.51 1.90 1.60 2.73 2.22 2.83 1.54 <								
Aamal 4.22 0.98 24.03 0.05 1.25 1.19 كوبراء وماء وماء وماء وماء وماء وماء وماء وم	Electricity & Water					10.74		المستثمرين
Gulf International 0.00 1.08 25.04 0.03 1.75 1.93 Mesaieed 4.05 2.11 17.71 0.15 1.36 2.71 1.91 Industrial 0.00 1.83 59.11 0.03 1.03 1.91 1.91 Industrials 5.15 1.90 12.24 0.36 2.58 1.00 1.00 1.00 3.40 2.33 1.00	•							
Mesaieed 4.05 2.11 17.71 0.15 1.36 2.71 lucture in the look of the part of the	Gulf International			25.04	0.03	1.75	1.93	
المعيديد المعادلة ال	Mesaieed	4.05			0.15	1.36	2.71	
QAMCO 4.94 1.46 9.50 0.15 1.14 1.62 Imbustrials 5.15 1.90 12.24 0.36 2.58 Light Imbustrials 5.15 1.90 12.24 0.36 2.58 2.58 Cladid 2.33 2.59 0.16 3.40 2.33 2.33 2.54 2.38 2.15 2.38 2.15 2.38 2.15 2.38 2.15 2.38 2.15 2.38 2.15 2.38 2.15 2.38 2.15 2.38 2.15 2.38 2.15 2.38 2.15 2.38 2.15 2.33 1.54 21.19 0.16 2.07 3.22 3.22 4.18 1.14 0.20 3.22 2.83 8.35 2.83 8.35 2.83 8.35 2.83 8.35 2.83 8.35 2.83 8.35 2.83 8.35 2.83 8.35 2.83 8.35 2.83 8.35 2.83 8.35 2.83 8.35 2.83 8.35 2.83 <th< td=""><td>Investment Holding</td><td></td><td></td><td></td><td></td><td></td><td></td><td></td></th<>	Investment Holding							
Industrials 5.15 1.90 12.24 0.36 2.58 Qatar Insurance 4.29 0.72 13.59 0.16 3.40 2.33 2.33 Bed Loss 5.58 0.90 12.98 0.15 2.38 2.15 Ceneral Insurance 0.00 0.33 16.30 0.11 5.86 1.96 1.96 Alkhaleej Takaful 2.33 1.54 21.19 0.16 2.07 3.22 Islamic Insurance 4.79 2.78 14.20 0.57 2.83 8.35 Use Insurance 4.08 3.48 17.46 0.30 1.77 5.39 8.31 1.78 1.78 1.78 1.78 1.78 1.78 1.78 1.78 1.78 1.78 1.78 1.78	_				0.15		1.62	
Doha Insurance 5.58 0.90 12.98 0.15 2.38 2.15 2.15 1.50 1.	Industrials							الصناعات
General Insurance 0.00 0.33 16.30 0.11 5.86 1.96 العامة Alkhaleej Takaful 2.33 1.54 21.19 0.16 2.07 3.22 3.22 Islamic Insurance 4.79 2.78 14.20 0.57 2.83 8.35 8.35 UM 4.08 3.48 17.46 0.30 1.77 5.39 8.35 Insurance 3.81 0.73 14.41 0.20 3.02 3.02 United Dev. Company 3.73 0.48 14.50 0.09 3.11 1.47 1.47 Barwa 4.90 0.68 12.07 0.29 5.36 3.58 3.58 Ezdan Holding 0.00 0.82 403.54 0.00 1.22 1.03 3.63 Mazaya 0.00 0.95 0.00 -0.21 0.85 0.81 1.66 1.26 Mazaya 0.00 0.95 0.00 -0.21 0.85 0.81 9.21 1.36 8.79 Ooredoo Vodafone Qatar 3.63 1.57 18.97 0.08 1.09 1.66 8.79 Ooredoo Vodafone Qatar 3.63 1.57 18.97 0.08 1.09<	Qatar Insurance	4.29	0.72	13.59	0.16	3.40	2.33	قطر
العامة ا	Doha Insurance	5.58	0.90	12.98	0.15	2.38	2.15	الدوحة
العامة ا	General Insurance	0.00	0.33	16.30	0.11	5.86	1.96	كيو إل إم
الخليج التكافلي العالمية الكافلي العالمية الكافلي العالمية الكافلي العالمية الكافلي العالمية الكافلي العالمية الإسلامية العالمية	Alkhaleej Takaful	2.33	1.54	21.19	0.16	2.07	3.22	
QLM 4.08 3.48 17.46 0.30 1.77 5.39 السلامية Insurance 3.81 0.73 14.41 0.20 3.02 United Dev. Company 3.73 0.48 14.50 0.09 3.11 1.47 1.47 Barwa 4.90 0.68 12.07 0.29 5.36 3.58 3.58 Ezdan Holding 0.00 0.82 403.54 0.00 1.22 1.03 1.03 Mazaya 0.00 0.95 0.00 -0.21 0.85 0.81 1.03 Neal Estate 3.73 0.60 14.54 0.04 1.86 8.79 Ooredoo Vodafone Qatar 3.63 1.57 7.897 0.08 1.09 1.66 8.79 Ooredoo Vodafone Qatar 3.63 1.57 18.97 0.08 1.09 1.66 0.00 1.00	Islamic Insurance	4.79	2.78	14.20	0.57	2.83	8.35	الخليج التكافلي
التأمين التأمين التأمين البتاحين البتأمين البتاحين البتأمين البتأمين البتاحين البتأمين البتاحين البتأمين البتحدة للبتنمية المتحدة المتحددة ال	QLM	4.08	3.48	17.46	0.30	1.77	5.39	
Barwa 4.90 0.68 12.07 0.29 5.36 3.58 3.58 Ezdan Holding 0.00 0.82 403.54 0.00 1.22 1.03 1.03 Mazaya 0.00 0.95 0.00 -0.21 0.85 0.81 0.01 Meal Estate 3.73 0.60 14.54 0.04 1.86 0.70 0.70 Ooredoo 3.41 1.21 54.91 0.01 6.63 8.79 Ooredoo Vodafone Qatar 3.63 1.57 18.97 0.08 1.09 1.66 3.61 1.00 IVacious Interval 3.47 1.37 36.71 0.19 3.47 1.00	Insurance	3.81	0.73		0.20	3.02		التأمين
Barwa 4.90 0.68 12.07 0.29 5.36 3.58 3.58 Ezdan Holding 0.00 0.82 403.54 0.00 1.22 1.03 403.54 Mazaya 0.00 0.95 0.00 -0.21 0.85 0.81 0.01 Meal Estate 3.73 0.60 14.54 0.04 1.86 0.77 0.02 Ooredoo 3.41 1.21 54.91 0.01 6.63 8.79 00redoo Vodafone Qatar 3.63 1.57 18.97 0.08 1.09 1.66 3.63 1.57 18.97 0.08 1.09 1.66 1.05							1.47	
Ezdan Holding 0.00 0.82 403.54 0.00 1.22 1.03 1.03 Mazaya 0.00 0.95 0.00 -0.21 0.85 0.81 مزايا Real Estate 3.73 0.60 14.54 0.04 1.86 8.79 Ooredoo Vodedoo 3.41 1.21 54.91 0.01 6.63 8.79 Ooredoo Vodafone Qatar 3.63 1.57 18.97 0.08 1.09 1.66 8.79 Ooredoo Vodafone Qatar Navigation 3.47 1.37 36.71 0.19 3.47 1.09 3.47 1.00 Qatar Navigation 2.86 0.77 15.15 0.64 12.96 10.50 1.05 1.00 Outh warehousing Co 2.27 1.25 11.29 0.38 3.53 4.40 4.00 Vakilat 2.92 2.43 16.11 0.24 1.58 4.12 4.12 Transportation 2.86 1.33 15.40 0.32 3.52 4.00		4.90			0.29	5.36		بروة
Mazaya 0.00 0.95 0.00 -0.21 0.85 0.81 مزايا Real Estate 3.73 0.60 14.54 0.04 1.86 Ooredoo 3.41 1.21 54.91 0.01 6.63 8.79 Ooredoo Vodafone Qatar 3.63 1.57 18.97 0.08 1.09 1.66 1.66 1.66 ICalecoms 3.47 1.37 36.71 0.19 3.47 0.10 1.05	Ezdan Holding							
Real Estate 3.73 0.60 14.54 0.04 1.86 1.86 Ooredoo 3.41 1.21 54.91 0.01 6.63 8.79 Ooredoo Vodafone Qatar 3.63 1.57 18.97 0.08 1.09 1.66	•	0.00	0.95		-0.21	0.85	0.81	
Ooredoo 3.41 1.21 54.91 0.01 6.63 8.79 Ooredoo Vodafone Qatar 3.63 1.57 18.97 0.08 1.09 1.66 8.79 Ooredoo Vodafone Qatar 3.47 1.37 36.71 0.19 3.47 1.66 1.67 1.66 1.67 1.66 1.67 1.66 1.67 1.66 1.60 1.66 1.60					0.04			العقارات
Vodafone Qatar 3.63 1.57 18.97 0.08 1.09 1.66 1.66 Telecoms 3.47 1.37 36.71 0.19 3.47 0.50 1.51 Qatar Navigation 2.86 0.77 15.15 0.64 12.96 10.50 10.50 Gulf warehousing Co 2.27 1.25 11.29 0.38 3.53 4.40 4.00 Nakilat 2.92 2.43 16.11 0.24 1.58 4.12 4.12 Transportation 2.86 1.33 15.40 0.32 3.52 3.52							8.79	
Telecoms 3.47 1.37 36.71 0.19 3.47 3.47 الأصالات Qatar Navigation 2.86 0.77 15.15 0.64 12.96 10.50 10.50 Gulf warehousing Co 2.27 1.25 11.29 0.38 3.53 4.40 4.40 Nakilat 2.92 2.43 16.11 0.24 1.58 4.12 4.12 Transportation 2.86 1.33 15.40 0.32 3.52 3.52								
Qatar Navigation 2.86 0.77 15.15 0.64 12.96 10.50 Gulf warehousing Co 2.27 1.25 11.29 0.38 3.53 4.40 Nakilat 2.92 2.43 16.11 0.24 1.58 4.12 Transportation 2.86 1.33 15.40 0.32 3.52								
Gulf warehousing Co 2.27 1.25 11.29 0.38 3.53 4.40 فخازن Nakilat 2.92 2.43 16.11 0.24 1.58 4.12 نافلات Transportation 2.86 1.33 15.40 0.32 3.52							10.50	
Nakilat 2.92 2.43 16.11 0.24 1.58 4.12 Transportation 2.86 1.33 15.40 0.32 3.52	•							
Transportation 2.86 1.33 15.40 0.32 3.52	- J							
•								

Source: Refinitiv Eikon; Note: The above-mentioned indicators were calculated according to the latest reliable financial data.

DISCLAIMER

It is understood that any opinions expressed by Commercial Bank Financial Services or its affiliates as to the commentary, market information, and future direction of prices of specific securities reflects the views of the individual analyst who issued them, and not necessarily represent the views of Commercial Bank Financial Services or its affiliates in any way. In no event shall CBFS or its affiliates have any liability for any direct or indirect losses incurred in connection with any decision made, action or inaction taken by any party in reliance upon the information provided in this materials or for any delays, inaccuracies, errors in, or omissions of the said information.



Contact: Commercial Bank Financial Services Dealing Room +974 - 44495050 www.cbfin.ga